Building Multirail InfiniBand Clusters: MPI-Level Designs and Performance Evaluation*

Jiuxing Liu

Abhinav Vishnu Dhabaleswar K Panda Computer Science and Engineering The Ohio State University Columbus, OH 43210 {liuj, vishnu, panda}@cse.ohio-state.edu

Abstract

In the area of cluster computing, InfiniBand is becoming increasingly popular due to its open standard and high performance. However, even with InfiniBand, network bandwidth can still become the performance bottleneck for some of today's most demanding applications.

In this paper, we study the problem of how to overcome the bandwidth bottleneck by using multirail networks. We present different ways of setting up multirail networks with InfiniBand and propose a unified MPI design that can support all these approaches. We have also discussed various important design issues and provided in-depth discussions of different policies of using multirail networks, including an adaptive striping scheme that can dynamically change the striping parameters based on current system condition.

We have implemented our design and evaluated it using both microbenchmarks and applications. Our performance results show that multirail networks can significant improve MPI communication performance. With a two rail InfiniBand cluster, we have achieved almost twice the bandwidth and half the latency for large messages compared with the original MPI. At the application level, the multirail MPI can significantly reduce communication time as well as running time depending on the communication pattern. We have also shown that the adaptive striping scheme can achieve excellent performance without a priori knowledge of the bandwidth of each rail.

1 Introduction

In the past few years, the computational power of commodity PCs has been doubling about every eighteen months. At the same time, network interconnects that provide low latency and high bandwidth are also emerging. This trend makes it very promising to build high performance computing environments by *cluster computing*, which combines the computational power of commodity PCs and the communication performance of high speed network interconnects. In this area, Message Passing Interface (MPI) [10] has become the *de facto* standard for writing parallel applications.

Recently, InfiniBand Architecture [11] has been proposed as the next generation interconnect for I/O and interprocess communication. Due to its open standard and high performance, InfiniBand is becoming increasingly popular for cluster computing. High performance MPI implementations over InfiniBand have also become available [19, 18]. One of the notable features of InfiniBand is its high bandwidth. Currently, InfiniBand 4x links support a peak bandwidth of 1GB/s in each direction. (Note that unless otherwise stated, the unit MB in this paper is an abbreviation for 10^6 bytes and GB is an abbreviation for 10^9 bytes.) However, even with InfiniBand, network bandwidth can still become the performance bottleneck for some of today's most demanding applications. This is especially the case for clusters built with SMP machines, in which multiple processes may run on a single node and must share the node bandwidth.

One important way to overcome the bandwidth bottleneck is to use *multirail networks* [4]. The basic idea is to have multiple independent networks (rails) to connect nodes in a cluster. With multirail networks, communication traffic can be distributed to different rails. There are two ways of distributing communication traffic. In *multiplexing*¹, mes-

^{*}This research is supported in part by Department of Energy's Grant #DE-FC02-01ER25506, National Science Foundation's grants #CCR-0204429 and #CCR-0311542, and a grant from Mellanox Technologies. ______07695-2153-3/04 \$20.00 (c)2004 IEEE ______

¹Also called *reverse multiplexing* in the networking community.

sages are sent through different rails in a round robin fashion. In *striping*, messages are divided into several chunks and sent out simultaneously using multiple rails. By using these techniques, the bandwidth bottleneck can be avoided or alleviated.

In this paper, we present a detailed study of designing high performance multirail InfiniBand clusters. We discuss various ways of setting up multirail networks with Infini-Band and propose a unified MPI design that can support all these approaches. Our design achieves low overhead by taking advantage of RDMA operations in InfiniBand and integrating the multirail design with MPI communication protocols. Our design also features a very flexible architecture that supports different policies of using multiple rails. We have provided in-depth discussions of different policies and also proposed an adaptive striping policy that can dynamically change the striping parameters based on the current available bandwidth of different rails.

We have implemented our design and evaluated it using both microbenchmarks and applications using an 8-node InfiniBand testbed. Our performance results show that multirail networks can significantly improve MPI communication performance. With a two rail InfiniBand network, we have achieved almost twice the bandwidth and half the latency for large messages compared with the original MPI. The peak unidirectional bandwidth and bidirectional bandwidth we have achieved are 1723 MB/s and 1877 MB/s, respectively. Depending on the communication pattern, multirail MPI can significantly reduce communication time as well as running time for certain applications. We have also shown that for rails with different bandwidth, the adaptive striping scheme can achieve excellent performance without a priori knowledge of the bandwidth of each rail. It can even outperform static schemes with a priori knowledge of rail bandwidth in certain cases.

The remaining part of the paper is organized as follows: In Section 2, we provide background information of this work. We discuss different ways of setting up InfiniBand multirail networks in Section 3. Our multirail MPI design is presented in Section 4. We discuss some of the details design issues in Section 5. In Section 6, we present performance results of our multirail MPI. Related work is described in Section 7. In Section 8, we conclude and discuss our future directions.

2 Background

In this section, we provide background information for our work. First, we provide a brief introduction of Infini-Band. Then, we discuss the internal communication protocols used by MPI and their implementation over InfiniBand.

2.1 Overview of InfiniBand

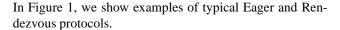
The InfiniBand Architecture (IBA) [11] defines a switched network fabric for interconnecting processing nodes and I/O nodes. It provides a communication and management infrastructure for inter-processor communication and I/O. In an InfiniBand network, processing nodes and I/O nodes are connected to the fabric by Channel Adapters (CA). Host Channel Adapters (HCAs) sit on processing nodes.

The InfiniBand communication stack consists of different layers. The interface presented by Channel adapters to consumers belongs to the transport layer. A queue-pair based model is used in this interface. A Queue Pair in InfiniBand Architecture consists of two queues: a send queue and a receive queue. The send queue holds instructions to transmit data and the receive queue holds instructions that describe where received data is to be placed. Communication operations are described in Work Queue Requests (WQR), or *descriptors*, and submitted to the work queue. The completion of WQRs is reported through Completion Queues (COs). InfiniBand supports different classes of transport services. In this paper, we focus on the Reliable Connection (RC) service. InfiniBand Architecture supports both channel and memory semantics. In channel semantics, send/receive operations are used for communication. In memory semantics, InfiniBand supports Remote Direct Memory Access (RDMA) operations, including RDMA write and RDMA read. RDMA operations are one-sided and do not incur software overhead at the remote side. In these operations, the sender (initiator) can directly access remote memory by posting RDMA descriptors. The operation is transparent to the software layer at the receiver (target) side.

At the physical layer, InfiniBand supports different link speeds. Most HCAs in the current market support 4x links, which can potentially achieve a peak bandwidth of 1 GB/s. 12x links are also available. However, currently they are used to interconnected switches rather than end nodes.

2.2 Overview of MPI Protocols

MPI defines four different communication modes: *Standard*, *Synchronous*, *Buffered*, and *Ready*. Two internal protocols, *Eager* and *Rendezvous*, are usually used to implement these four communication modes. These protocols are handled by a component in the MPI implementation called *progress engine*. In Eager protocol, the message is pushed to the receiver side regardless of its state. In Rendezvous protocol, a handshake happens between the sender and the receiver via control messages before the data is sent to the receiver side. Usually, Eager protocol is used for small messages and Rendezvous protocol is used for large messages.



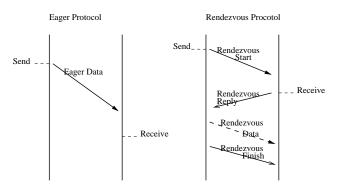


Figure 1. MPI Eager and Rendezvous Protocols

When we are transferring large data buffers, it is beneficial to avoid extra data copies. A zero-copy Rendezvous protocol implementation can be achieved by using RDMA write. In this implementation, the buffers are pinned down in memory and the buffer addresses are exchanged via the control messages. After that, the data can be written directly from the source buffer to the destination buffer by doing RDMA write. This approach has been widely used for implementing MPI over different interconnects [19, 12, 2].

For small data transfer in Eager protocol and control messages, the overhead of data copies is small. Therefore, we need to push messages eagerly toward the other side to achieve better latency. This requirement matches well with the properties of InfiniBand send/receive operations. However, send/receive operations have their disadvantages such as lower performance and higher overhead. Therefore, our previous work in [13] proposed a scheme that uses RDMA operations also for small data and control messages. This scheme improves both latency and bandwidth of small message transfers in MPI.

3 InfiniBand Multirail Network Configurations

InfiniBand multirail networks can be set up in different ways. In this section, we discuss three types of possible multirail network configurations and their respective benefits. In the first approach, multiple HCAs are used in each node. The second approach exploits multiple ports in a single HCA. Finally, we describe how to set up *virtual multirail networks* with only a single port by using the LID mask control (LMC) mechanism in InfiniBand.

3.1 Multiple HCAs

Although InfiniBand Architecture specifies 12x links, current InfiniBand HCAs in the market can support only up to 4x speed. A straightforward way to alleviate the bandwidth bottleneck is to use multiple HCAs in each node and connect them to the InfiniBand switch fabric. Through the support of communication software, users can take advantage of the aggregated bandwidth of all HCAs in each node without modifying applications. Another advantage of using multiple HCAs per node is that possible bandwidth bottlenecks in local I/O buses can also be avoided. For example, the PCI-X 133 MHz/64 bit bus (used by most 4x HCAs in the current market) can only support around 1 GB/s aggregated bandwidth. Although a 4x HCA has a peak aggregated bandwidth of 2 GB/s for both link directions, its performance is limited by the PCI-X bus. These problems can be alleviated by connecting multiple HCAs to different I/O buses in a system.

A multirail InfiniBand setup using multiple HCAs per node can connect each of HCAs in a node to a separate switch. If a larger switch is available, all HCAs can also be connected to this single physical network. Through the use of appropriate switch configurations and routing algorithms, using a single network can be equivalent to a multirail setup.

3.2 Multiple Ports

Currently, many InfiniBand HCAs in the market have multiple ports. For example, InfiniHost HCAs [14] from Mellanox have two ports in each card. Therefore, multirail InfiniBand networks can also be constructed by taking advantage of multiple ports in a single HCA. This approach can be very attractive because compared with using multiple HCAs, it only requires one HCA per node. Hence, the total cost of multirail networks can be significantly reduced.

However, as we have discussed, the local I/O bus can be the performance bottleneck in such a configuration because all ports of a HCA have to share the I/O bus. Hence, this approach will not achieve any performance benefit by using 4x HCAs with PCI-X buses. However, benefits can be achieved by using future HCAs that support PCI-X Double Data Rate (DDR) or Quad Data Rate (QDR) interfaces. Recently, PCI Express [21] has been introduced as the next generation local I/O interconnect. PCI Express uses a serial, point-to-point interface. It can deliver scalable bandwidth by using multiple lanes in each point-to-point link. For example, an 8x PCI Express link can achieve 2 GB/s bandwidth in each direction (4 GB/s total). Multiple port Infini-Band HCAs that support PCI Express are already available in the market [15]. Therefore, this approach can be very useful in constructing multirail networks using systems that have PCI Express interfaces.

3.3 Single Port with LID Mask Control (LMC)

In this subsection, we discuss another approach of setting up multirail InfiniBand networks which does not require multiple ports or HCAs for each node. The basic idea of this approach is to set up different paths between two ports on two nodes. By using appropriate routing algorithms, it is possible to make the paths independent of each other. Although a single network is used in this approach, we have multiple logical networks (or logical rails). If the logical networks are independent of each other, conceptually they are very similar to multirail networks. Therefore, we call this approach as *virtual multirail networks*.

In InfiniBand, each port has a *local identifier* (LID). Usually, a path is determined by the destination LID. Therefore, multiple LIDs need to be used in order to have different paths. To address this issue, InfiniBand provides a mechanism called *LID Mask Control* (LMC). Basically, LMC provides a way to associate multiple logical LIDs with a single physical port. Hence, multiple paths can be constructed by using LMC.

It should be noted that in virtual multirail networks, a port is shared by all the logical rails. Hence, if the port link bandwidth or the local I/O bus is the performance bottleneck, this approach cannot bring any performance benefit. It can only be used for fault tolerance in this case. However, if the performance bottleneck is inside the network, virtual multirail networks can improve communication performance by utilizing multiple paths.

4 Multirail MPI Design

In this section, we present various high level design issues involved in supporting multirail networks in MPI over InfiniBand. We first present the basic architecture of our design. After that, we discuss how we can have a unified design to support multirail networks using multiple HCAs, multiple ports, multiple connections for a single port, or any combination of the above. Then we describe how we can achieve low overhead by integrating our design with MPI and taking advantage of InfiniBand RDMA operations. One important component in our architecture is *Scheduling Policies*. In the last part of this section, we discuss several policies supported by our architecture and also present an *adaptive striping scheme* that can dynamically adjust striping parameters based on current system conditions.

4.1 Basic Architecture

The basic architecture of our design to support multirail networks is shown in Figure 2. We focus on the architecture of the sender side. In the figure, we can see that besides MPI Protocol Layer and InfiniBand Layer, our design consists of three important components: *Communication Scheduler*, *Scheduling Policies*, and *Completion Filter*.

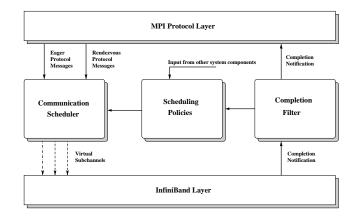


Figure 2. Basic Architecture of Multirail MPI Design

The Communication Scheduler is the central part of our design. Basically, it accepts protocol messages from the MPI Protocol Layer, and stripes (or multiplexes) them across multiple *virtual subchannels*. (Details of virtual subchannels will be described later.) In order to decide how to do striping or multiplexing, the Communication Scheduler uses information provided by the Scheduling Policies component. Scheduling Policies can be static schemes that are determined at initialization time. They can also be dynamic schemes that adjust themselves based on input from other components of the system.

Since a single message may be striped and sent as multiple messages through the InfiniBand Layer, we use the Completion Filter to filter completion notifications and to inform the MPI Protocol Layer about completions only when necessary. The Completion Filter can also gather information based on the completion notifications and use it as input to adjust dynamic scheduling policies.

4.2 Virtual Subchannel Abstraction

As we have discussed, multirail networks can be built by using multiple HCAs in a single node, or by using multiple ports in a single HCA. We have also seen that even with a single port, it is possible to achieve performance benefits by allowing multiple paths to be set up between two endpoints. Therefore, it is desirable to have a single implementation to handle all these cases instead of dealing with them separately.

In MPI applications, every two processes can communicate with each other. This is implemented in many MPI designs by a data structure called *virtual channel* (or *virtual connection*). A virtual channel can be regarded as an abstract communication channel between two processes. It does not have to correspond to a physical connection of the underlying communication layer.

In this paper, we use an enhanced virtual channel abstraction to provide a unified solution to support multiple HCAs, multiple ports, and multiple paths for a single port. In our design, a virtual channel can consist of multiple *virtual subchannels* (called subchannels later). Since our MPI implementation mainly takes advantage of the InfiniBand Reliable Connection (RC) service, each subchannel corresponds to a reliable connection at the InfiniBand Layer. At the virtual channel level, we maintain various data structures to coordinate all the subchannels.

It is easy to see how this enhanced abstraction can deal with all the multirail configurations we have discussed. In the case of each node having multiple HCAs, subchannels for a virtual channel correspond to connections that go through different HCAs. If we would like to use multiple ports of the HCAs, we can set up subchannels so that there is one connection for each port. Similarly, different subchannels/connections can be set up in a single port that follow different paths. Once all the connections are initialized, the same subchannel abstraction is used for communication in all cases. Therefore, there is essentially no difference for all the configurations except for the initialization phase. The subchannel abstraction can also easily deal with cases in which we have a combination of multiple HCAs, multiple ports, and multiple paths for a single port. This idea is further illustrated in Figure 3.

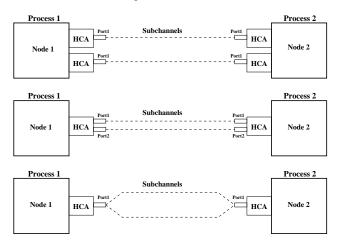


Figure 3. Virtual Subchannel Abstraction

4.3 Integration with MPI protocols

In some MPI implementations, functionalities such as striping messages across multiple network interfaces are part of a messaging layer. This messaging layer provides an interface to upper layer software such as MPI. One advantage of this approach is high portability, as other upper layer software can also be benefited from multirail networks. Our design is different because we have chosen to integrate these functionalities more tightly with the MPI communication protocols. Instead of focusing on portability, we aim to achieve high efficiency and flexibility in our implementation. Since multirail support is integrated with MPI protocols, we can specifically tailor its design to MPI to reduce overhead. This tightly coupled structure also gives us more flexibility in controlling how messages are striped or multiplexed in different MPI protocols.

One key design decision we have made is to allow message striping only for RDMA messages, although all messages, including RDMA and send/receive, can use multiplexing. This is not a serious restriction for MPI because MPI implementations over InfiniBand usually only use RDMA operations to transfer large messages. Send/receive operations are often used only for transferring small messages. By using striping with RDMA, there is almost no overhead to reassemble messages because data is directly put into the destination buffer. Zero-copy protocols in MPI, which usually take advantage of RDMA, can be supported in a straightforward manner.

As an example, let's take a look at the Eager and the Rendezvous protocols shown in Figure 1. In the Eager protocol, the data message can be sent using either RDMA or send/receive operations. However, since this message is small, striping is not necessary and only multiplexing is used. In the Rendezvous protocol, control messages are not striped. However, data messages can be striped since they can be very large.

4.4 Scheduling Policies

Different scheduling policies can be used by the Communication Scheduler to decide which subchannels to use for transferring messages. We categorize different policies into two classes: static schemes and dynamic schemes. In a static scheme, the policy and its parameters are determined at initialization time and stay unchanged during the execution of MPI applications. On the other hand, a dynamic scheme can switch between different policies or change its parameters.

In our design, scheduling policies can also be classified into multiplexing schemes and striping schemes. Multiplexing schemes are used for send/receive operations and RDMA operations with small data, in which messages are not striped. Striping schemes are used for large RDMA messages.

For multiplexing schemes, a simple solution is *binding*, in which only one subchannel is used for all messages. This scheme has the least overhead. It can take advantage of multiple subchannels if there are multiple processes in a single node. For utilizing multiple subchannels with a single process per node, schemes similar to Weighted Fair Queuing (WFQ) and Generalized Processor Scheduling (GPS) have been proposed in the networking area [1]. These schemes take into consideration the length of a message. In Infini-Band, the per operation cost usually dominates for small messages. Therefore, we choose to ignore the message size for small messages. As a result, simple round robin or weighted round robin schemes can be used for multiplexing. In some cases, different subchannels may have different latencies. This will result in many out-of-order messages for round robin schemes. A variation of round robin called window based round robin can be used to address this issue. In this scheme, a window size W is given and a subchannel is used to sent W messages before the Communication Scheduler switches to another subchannel. Since W consecutive messages travels the same subchannel, the number of outof-order messages can be greatly reduced for subchannels with different latencies.

For striping schemes, the most important factor we need to consider is the bandwidth of each subchannel. It should be noted that we should consider *path bandwidth* instead of *link bandwidth*, although they can sometimes be the same depending on the switch configuration and the communication pattern. *Even striping* can be used for subchannels with equal bandwidth, while *weighted striping* can be used for subchannels with different bandwidths. Similar to multiplexing, *binding* can be used when there are multiple processes in a single node.

4.5 Adaptive Striping

As we have discussed in the previous subsection, it is important to take into consideration path bandwidth for striping schemes. A simple solution is to use weighted striping and set the weights of different subchannels to their respective link bandwidths. However, this method fails to address the following problems: First, sometimes information such as link bandwidth is not available directly to MPI implementations. Second, in some cases, bottlenecks in the network or switches may make the path bandwidth smaller than the link bandwidth. Finally, path bandwidth can also be affected by other ongoing communication. Therefore, it may change over time. A partial solution to these problems is to carry out small tests during the initialization phase of MPI applications to determine the path bandwidth. However, in addition to its high overhead (tests need to be done for every subchannel between every pair of nodes), it still fails to solve the last problem.

In this subsection, we propose a dynamic scheme for striping large messages. Our scheme, called *adaptive striping scheme*, is based on the weighted striping scheme. However, instead of using a set of fixed weights that are set at initialization time, we constantly monitor the progress of different stripes in each subchannel and exploit feedback information from the InfiniBand Layer to adjust the weights to their optimal values.

In designing the adaptive striping scheme, we assume the latencies of all subchannels are about the same and focus on their bandwidth. In order to achieve optimal performance for striping, a key insight is that the message must be striped in such a way that transmission of each stripe will finish at about the same time. This results in perfect load balancing and minimum message delivering time. Therefore, our scheme constantly monitors the time each stripe spent in each subchannel and use this information to adjust the weight so that striping distribution becomes more and more balanced and eventually reaches optimum. This feedback based control mechanism is illustrated in Figure 4.

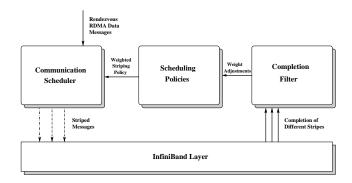


Figure 4. Feedback Loop in Adaptive Striping

In InfiniBand, a completion notification will be generated after each message is delivered to the destination and an acknowledgment is received. With the help of Completion Filter, the progress engine of our MPI implementation uses polling to check any new completion notification and take appropriate actions. In order to calculate the delivering time of each stripe, we first record the start time of each stripe when it is handed over to the InfiniBand Layer for transmission. When the delivery is finished, a completion notification will be generated by the InfiniBand Layer. The Completion Filter component will then record the finish time and derive the delivering time by subtracting the start time from it. After delivering times for all stripes of a message are collected, adjustment of weights is calculated and sent to the Scheduling Policies component to adjust the policy. Later, the Communication Scheduler will use the new policy for striping.

Next we will discuss the details of weight adjustment. Our basic idea is to have a fixed number of total weights and redistribute it based on feedback information obtained from different stripes of a single message. Suppose the total weight is W_{total} , the current weight of subchannel *i* is W_i , the path bandwidth of subchannel *i* is BW_i , the message size is *S*, and the stripe delivering time for subchannel *i* is t_i , we then have the following:

$$BW_i = \frac{S \cdot \frac{W_i}{W_{total}}}{t_i} = \frac{S \cdot W_i}{t_i \cdot W_{total}} \tag{1}$$

Since W_{total} and S are the same for all subchannels, we have the following:

$$BW_i \propto \frac{W_i}{t_i}$$
 (2)

Therefore, new weight distributions can be done based on Equation 2. Suppose W'_i is the new weight for subchannel *i*, the following can be used to calculate W'_i :

$$W'_{i} = W_{total} \cdot \frac{\frac{W_{i}}{t_{i}}}{\sum_{k \in subchannels} \frac{W_{k}}{t_{k}}}$$
(3)

In Equation 3, weights are completely redistributed based on the feedback information. To make our scheme more robust to fluctuations in the system, we can preserve part of the historical information. Suppose α is a constant between 0 and 1, we can have the following equation:

$$W_i' = (1 - \alpha) \cdot W_i + \alpha \cdot W_{total} \cdot \frac{\frac{W_i}{t_i}}{\sum_{k \in subchannels} \frac{W_k}{t_k}}$$
(4)

In our implementation, the start times of all stripes are almost the same and can be accurately measured. However, completion notification are generated by the Infini-Band Layer asynchronously and we only record the finish time of a stripe as we have found its completion notification. Since MPI progress engine processing can be delayed due to application computation, we can only obtain an upper bound of the actual finish time and the resulting delivering t_i is also an upper bound. Therefore, one question is how accurately we can estimate the delivering time t_i for each subchannel. To address this question, we consider three cases:

- 1. Progress engine is not delayed. In this case, accurate delivering time can be obtained.
- Progress engine is delayed and some of the delivering times are overestimated. Based on Equation 4, in this case, weight redistribution will not be optimal, but it will still improve performance compared with the original weight distribution.
- 3. Progress engine is delayed for a long time and we find all completion notifications at about the same time. Based on Equation 4, this will essentially result in no change in the weight distribution.

We can see that in no case will the redistribution result in worse performance than the original distribution. In practice, case 1 is the most common and accurate estimation can be expected most of the time.

5 Detailed Design Issues

Our multirail MPI is based on MVAPICH [19, 13], our MPI implementation over InfiniBand. MVAPICH is derived from MPICH [9], which was developed at Argonne National Laboratory and is currently one of the most popular MPI implementations. MVAPICH is also derived from MVICH [12], which is an ADI2 implementation for VIA [5].

In this section, we discuss some of the detailed design issues in our multirail design. These issues include some special cases for multiple HCAs, handling out-of-order messages, and RDMA completion notification.

5.1 Handling Multiple HCAs

In Section 4, we have described how we can provide a unified design for multiple HCAs, multiple ports, and multiple connections in a single port. The key idea is to use the subchannel abstraction. Once subchannels are established, there is essentially no difference in dealing with all the different cases.

However, due to some restrictions in InfiniBand, there are two situations that must be handled differently for multiple HCAs: completion queue (CQ) polling and buffer registration.

Our MPI implementation uses mostly RDMA to transfer messages and we have designed special mechanisms at the receiver to detect incoming messages [13]. However, CQs are still used at the sender side. Although multiple connections can be associated with a single CQ, InfiniBand requires all these connections to be from a single HCA. Therefore, in the case of multiple HCAs, we need to uses multiple CQs. This results in slightly higher overhead due to the extra polling of CQs.

Buffer registration also needs different handling for multiple HCAs. In InfiniBand, buffer registration serves two purposes. First, it ensures the buffer will be pinned down in physical memory so that it can be safely accessed by InfiniBand hardware using DMA. Second, it provides the InfiniBand HCA with address translation information so that buffers can be accessed through virtual addresses. Hence, if a buffer is to be sent through multiple HCAs, it must be registered with each of them. Currently, we have used a simple approach of registering the whole buffer with all HCAs. Although this approach increases the registration overhead, this overhead can be largely avoided by using a registration cache. In future, we plan to investigate schemes that only register part of the buffer with each HCAs.

5.2 Out-of-Order Message Processing

Due to the requirement of MPI, it is desirable to process messages in order in our multirail implementation. Since we use Reliable Connection (RC) service provided by InfiniBand for each subchannel, messages will not be lost and they are delivered in order in a single subchannel. However, there is no ordering guarantee for multiple subchannels of the same virtual channel. To address this problem, we introduce a Packet Sequence Number (PSN) variable for each virtual channel. Every message sent through this virtual channel will carry current PSN and also increment it. Each receiver maintains an Expected Sequence Number (ESN) for every virtual channel. When an out-of-order message arrives, it is put into an out-of-order queue associated with this virtual channel and its processing is deferred. This queue is checked at proper times when a message in the queue may be the next expected packet.

The basic operations on the out-of-order queue are *en-queue*, *dequeue*, and *search*. To improve performance, it is desirable to optimize these operations. In practice we have found that when appropriate communication scheduling policies are used, out-of-order messages are very rare. As a result, very little overhead is spent in out-of-order message handling.

5.3 RDMA Completion Notification

In our design, large RDMA messages such as data messages in the Rendezvous protocol can be striped into multiple smaller messages. Hence, multiple completion notifications may be generated for a single message at the sender side. The Completion Filter component in our design will notify the MPI Protocol Layer only after it has collected all the notifications.

At the receiver, the MPI protocol Layer also needs to know when the data message has been put into the destination buffer. In our original design, this is achieved by using a *Rendezvous finish* control message. This message will only be received after the Rendezvous data messages, since ordering is guaranteed for a single InfiniBand connection. However, this scheme is not enough for multiple subchannels. In this case, we have to use multiple Rendezvous finish messages – one per each subchannel where Rendezvous data is sent. The receiver will notify the MPI Protocol Layer only after it has received all the Rendezvous finish messages. It should be noted that these Rendezvous finish messages are sent in parallel and their transfer times are overlapped. Therefore, in general they have very small extra overhead.

6 Performance Evaluation

In this section, we evaluate the performance of our multirail MPI design over InfiniBand. Our evaluation consists of two parts. In the first part, we show the performance benefit we can achieve compared with the original MPI implementation. In the second part, we provide an evaluation of our adaptive striping scheme. Due to the limitation of our testbed, we focus on multirail networks with multiple HCAs in the section.

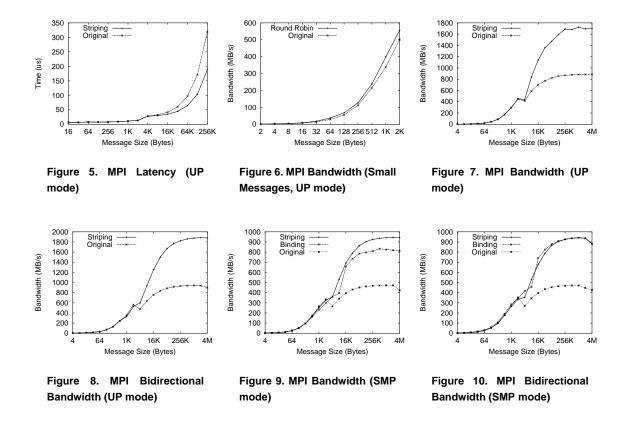
6.1 Experimental Testbed

Our testbed cluster of 8 SuperMicro SUPER X5DL8-GG nodes with ServerWorks GC LE chipsets. Each node has dual Intel Xeon 3.0 GHz processors, 512 KB L2 cache, and PCI-X 64-bit 133 MHz bus. We have used InfiniHost MT23108 DualPort 4x HCAs from Mellanox. If both ports of an HCA are used, we can potentially achieve one way peak bandwidth of 2 GB/s. However, the PCI-X bus can only support around 1 GB/s maximum bandwidth. Therefore, for each node we have used two HCAs and only one port of each HCA is connected to the switch. The Server-Works GC LE chipsets have two separate I/O bridges. To reduce the impact of I/O bus, the two HCAs are connected to PCI-X buses connected to different I/O bridges. All nodes are connected to a single Mellanox InfiniScale 24 port switch (MTS 2400), which supports all 24 ports running at full 4x speed. Therefore, our configuration is equivalent to a two-rail InfiniBand network built from multiple HCAs. The kernel version we used is Linux 2.4.22smp. The InfiniHost SDK version is 3.0.1 and HCA firmware version is 3.0.1. The Front Side Bus (FSB) of each node runs at 533MHz. The physical memory is 1 GB of PC2100 DDR-SDRAM.

6.2 Performance Benefits of Multirail Design

To evaluate the performance benefit of using multirail networks, we compare our new multirail MPI with our original MPI implementation. In the multirail MPI design, unless otherwise stated, even striping is used for large messages and round robin scheme is used for small messages. We first present performance comparisons using micro-benchmarks, including latency, bandwidth and bidirectional bandwidth. We then present results for collective communication by using Pallas MPI benchmarks [20]. Finally, we carry out application level evaluation by using some of the NAS Parallel Benchmarks [17] and a visualization application. In many of the experiments, we have considered two cases: UP mode (each node running one process) and SMP mode (each node running two processes).

In Figures 5, 7 and 8, we show the latency, bandwidth and bidirectional bandwidth results in UP mode. We also



show bandwidth results for small messages in Figure 6. (Note that in the x axis of the figures, unit K is an abbreviation for 2^{10} and M is an abbreviation for 2^{20} .) From Figure 5 we can see that for small messages, the original design and the multirail design perform comparably. The smallest latency is around 6 μ s for both. However, as message size increases, the multirail design outperforms the original design. For large messages, it achieves about half the latency of the original design. In Figure 7, we can observe that multirail design can achieve significantly higher bandwidth. The peak bandwidth for the original design is around 884 MB/s. With the multirail design, we can achieve around 1723 MB/s bandwidth, which is almost twice the bandwidth obtained with the original design. Bidirectional bandwidth results in Figure 8 show a similar trend. The peak bidirectional bandwidth is around 943 MB/s for the original design and 1877 MB/s for the multirail design. In Figure 6 we can see that the round robin scheme can slightly improve bandwidth for small messages compared with the original scheme.

For Figures 9 and 10, we have used two processes on each node, each of them sending or receiving data from a process on the other node. It should be noted that in the bandwidth test, the two senders are on separate nodes. For the multirail design, we have shown results using both even striping policy and binding policy for large messages. Figure 9 shows that both striping and binding performs significantly better than the original design. We can also see that striping does better than binding. The reason is that striping can utilize both HCAs in both directions while binding only uses one direction in each HCA. Since in the bidirectional bandwidth test in SMP mode, both HCAs are utilized for both directions, striping and binding perform comparably, as can be seen from Figure 10.

In Figures 11, 12, 13 and 14 we show results for MPI_Bcast and MPI_Alltoall for 8 processes (UP mode) and 16 processes (SMP mode) using Pallas Benchmarks. The trend is very similar to what we have observed in previous tests. With multirail design, we can achieve significant performance improvement for large messages compared with the original design.

In Figures 15 and 16 we show application results. We have chosen the IS and FT applications (Class A and Class B) in the NAS Parallel Benchmarks because compared with other applications, they are more bandwidth-bound. We have also used a visualization application. This application is a modified version of the program described in [7]. We show performance numbers for both UP and SMP modes. However, due to the large data set size in the visualization application, we can only run it in UP mode.

From the figures we can see that multirail design results in significant reduction in communication time for all appli-

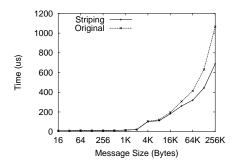


Figure 11. MPI_Bcast Latency (UP mode)

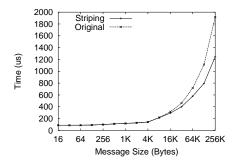
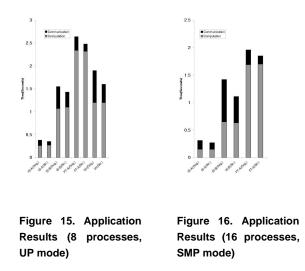


Figure 13. MPI_Bcast Latency (SMP mode)

cations in both UP and SMP modes. For FT, the communication time is reduced almost by half. For IS, the communication time is reduce by up to 38%, which results in up to 22% reduction in application running time. For the visualization application, the communication time is reduced by 43% and the application running time is reduced by 16%. Overall, we can see that multirail design can bring significant performance improvement to bandwidth-bound applications.



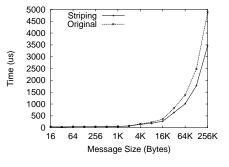


Figure 12. MPI_Alltoall Latency (UP mode)

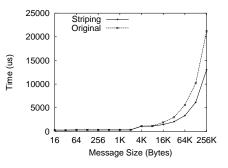


Figure 14. MPI_Alltoall Latency (SMP mode)

6.3 Evaluating the Adaptive Striping Scheme

In this subsection, we show how our proposed adaptive striping scheme can provide good performance in cases each rail has different bandwidth. To simulate this environment, for most of our experiments, we have forced the second HCA on each node to run at 1x speed with a peak bandwidth of 250 MB/s. The first HCA on each node still operates at the normal 4x speed (1 GB/s peak bandwidth). Without *a priori* knowledge of this environment, our multirail MPI implementation will use even striping. With this knowledge, it will use weighted striping and set the weights to 4 and 1 respectively for each subchannel. We compare both of them with the adaptive striping scheme, which assigns equal weights to both subchannels initially. We focus on microbenchmarks and UP mode in this subsection.

Figures 17 and 18 show the latency and bandwidth results. We can see that the adaptive striping scheme significantly outperforms even striping and achieves comparable performance with weighted striping. In Figure 19, we show bidirectional bandwidth results for the three schemes. An important finding is that our adaptive scheme can significantly outperform weighted striping in this case. This is because in the test, the communication traffic is assigned to the two subchannels as 4:1 based on the link speed (4x vs. 1x). With bidirectional traffic, the aggregate link speeds would be 8x and 2x respectively for each subchannel. How-

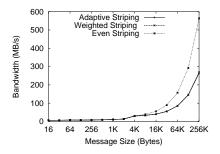


Figure 17. MPI Latency with Adaptive Striping (UP mode)

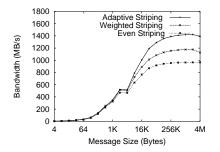


Figure 19. MPI Bidirectional Bandwidth with Adaptive Striping (UP mode)

ever, the PCI-X bus can only sustain a peak bandwidth of 1 GB/s, which is equivalent to 4x speed. Therefore, if we take into account the I/O bus bottleneck, the speed should be 4x and 2x for the two subchannels, respectively. Hence, the optimal weighted scheme should use 2:1 instead of 4:1. This also shows that even with *a priori* knowledge of link speed, static schemes may fail to achieve optimal performance because of impact from other system components and pattern of communication traffic. In contrast, the adaptive striping scheme can easily adjust the policy to achieve optimal striping.

In the following bandwidth tests, we let both HCAs operate at 4x speed. A bandwidth program runs on the two nodes and prints out the peak bandwidth results every one second. During the execution of the bandwidth program, we start another program on the two nodes which use the second HCA to transfer large messages. This program runs for around 10 seconds. We compare the adaptive striping scheme and even striping in Figure 20. We can see that at the beginning both schemes perform comparably. However, when the second program starts, one of the HCAs has to be shared by both programs. Hence, even striping is no longer optimal. As we can see, the adaptive scheme can achieve better performance by adjusting the weight of each subchannel accordingly. After the second program finishes,

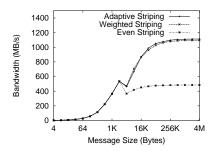


Figure 18. MPI Bandwidth with Adaptive Striping (UP mode)

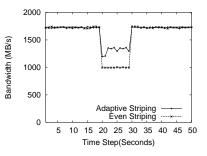


Figure 20. MPI Bandwidth with Adaptive Striping

the adaptive striping scheme can again adjust the weights to achieve peak performance.

7 Related Work

Using multirail networks to build high performance clusters is discussed in [4]. The paper proposed different allocation schemes in order to eliminate conflicts at end points or I/O buses. However, the main interconnect focused in the paper was Quadrics [22] and the performance evaluation was done using simulation. In this paper, we focus on software support at the end points to build InfiniBand multirail networks and present experimental performance data.

VMI2 [23] is a messaging layer developed by researchers at NCSA. An MPI implementation over VMI2 is also available [18]. VMI2 runs over multiple interconnects. [23] briefly mentions VMI2's ability to striping large messages across different network interconnects. Instead of using a separate messaging layer, our design has integrated the multirail support with MPI protocols.

LA-MPI [8] is an MPI implementation developed at Los Alamos National Labs. LA-MPI was designed with the ability to stripe message across several network paths. LA-MPI design includes a *path scheduler*, which determines which path a message will travel. This design bears some similarity with our approach. However, in this paper we focus on InfiniBand architecture and discuss different design issues and policies. We have also proposed an adaptive striping scheme.

IBM has supported using multirail networks for its SP switches and adapters [6]. SGI's Message Passing Toolkit [24] and Sun's MPI implementation over its SUN Fire Link [25] also support the ability of striping message across multiple links. However, details about how striping is implemented are not available in the literature. Recently, Myricom announced its message passing layers called *Myrinet Express* and *GM2* [16]. Both can stripe messages across two different ports on a single Myrinet NIC and overcome the limitation of Myrinet link bandwidth. GM2 is now available. However, Myrinet Express has not been released and its internal design are not yet available.

Striping in the network systems have been used for many years. [3] provides a survey of how striping is used at different layers in the network subsystems. Work done in [1] proposes an architecture to stripe packets across multiple links in order to achieve fair load sharing. Striping across multiple TCP/IP connections has also been studied in the literature. One example is PSockets [26]. PSockets presents to the application layer the same socket interface as that used in TCP/IP. It transparently stripes a message across multiple TCP/IP connections.

8 Conclusions and Future Work

In this paper, we present an in-depth study of designing high performance multirail InfiniBand clusters. We discuss various ways of setting up multirail networks with Infini-Band and propose a unified MPI design that can support all these approaches. By taking advantage of RDMA operations in InfiniBand and integrating the multirail design with MPI communication protocols, our design supports multirail networks with very low overhead. Our design also supports different policies of using multiple rails. Another contribution of this paper is an adaptive striping scheme that can dynamically change the striping parameters based on the current available bandwidths of different rails.

We have implemented our design and carried out detailed performance evaluation. Our performance results show that the multirail MPI can significant improve MPI communication performance. With a two rail InfiniBand network, we can achieve almost twice the bandwidth and half the latency for large messages compared with the original MPI. The multirail MPI design can also significantly reduce communication time as well as running time for bandwidth-bound applications. We have also shown that the adaptive striping scheme can achieve excellent performance without *a priori* knowledge of the bandwidth of each rail.

In future, we plan to carry out experiments on larger

scale testbeds and study the impact of our design and different policies on other applications. We would also like to evaluate our design using PCI Express systems by setting up multirail networks using multiple HCA ports. Another direction we are currently working on is to optimize collective communication by taking advantage of multirail networks. In this paper, we have focused on how to use multirail InfiniBand networks to achieve high performance. Another important usage of multirail networks is to achieve network fault tolerance. We also plan to investigate this direction.

References

- H. Adiseshu, G. M. Parulkar, and G. Varghese. A reliable and scalable striping protocol. In *SIGCOMM*, pages 131– 141, 1996.
- [2] M. Banikazemi, R. K. Govindaraju, R. Blackmore, and D. K. Panda. MPI-LAPI: An Efficient Implementation of MPI for IBM RS/6000 SP Systems. *IEEE Transactions on Parallel and Distributed Systems*, pages 1081–1093, October 2001.
- [3] C. Brendan, S. Traw, and J. M. Smith. Striping within the network subsystem. *IEEE Network*, 9(4):22, 1995.
- [4] S. Coll, E. Frachtenberg, F. Petrini, A. Hoisie, and L. Gurvits. Using Multirail Networks in High-Performance Clusters. *Concurrency and Computation: Practice and Experience*, 15(7-8):625, 2003.
- [5] Compaq, Intel, and Microsoft. VI Architecture Specification V1.0, December 1997.
- [6] A. Farazdel, G. R. Archondo-Callao, E. Hocks, T. Sakachi, and F. Vagnini. *IBM Red Book: Understanding and Using the SP Switch*. IBM, Poughkeepsie, NY, 1999.
- [7] J. Gao and H.-W. Shen. Parallel View-Dependent Isosurface Extraction Using Multi-Pass Occlusion Culling. In Proceedings of 2001 IEEE Symposium in Parallel and Large Data Visualization and Graphics, pages 67–74, October 2001.
- [8] R. L. Graham, S.-E. Choi, D. J. Daniel, N. N. Desai, R. G. M. C. E. Rasmussen, L. D. Risinger, and M. W. Sukalski. A network failure tolerant message passing system for terascale clusters. In *16th Annual ACM International Conference on Supercomputing (ICS '02)*, June 2002.
- [9] W. Gropp, E. Lusk, N. Doss, and A. Skjellum. A High-Performance, Portable Implementation of the MPI Message Passing Interface Standard. *Parallel Computing*, 22(6):789– 828, 1996.
- [10] W. Gropp, E. Lusk, and A. Skjellum. Using MPI: Portable Parallel Programming with the Message Passing Interface, 2nd edition. MIT Press, Cambridge, MA, 1999.
- [11] Infi niBand Trade Association. Infi niBand Architecture Specifi cation, Release 1.1. http://www.infi nibandta.org, November 2002.
- [12] Lawrence Berkeley National Laboratory. MVICH: MPI for Virtual Interface Architecture. http://www.nersc.gov/research/FTG/mvich/index.html, August 2001.

- [13] J. Liu, J. Wu, S. P. Kini, P. Wyckoff, and D. K. Panda. High Performance RDMA-Based MPI Implementation over InfiniBand. In *17th Annual ACM International Conference on Supercomputing (ICS '03)*, June 2003.
- [14] Mellanox Technologies. Mellanox Infi niBand Infi niHost MT23108 Adapters. http://www.mellanox.com, July 2002.
- [15] Mellanox Technologies. Mellanox Infi niBand Infi niHost III Ex MT25208 Adapters. http://www.mellanox.com, February 2004.
- [16] Myricom. Myrinet. http://www.myri.com/.
- [17] NASA. NAS Parallel Benchmarks. http://www.nas.nasa.gov/Software/NPB/.
- [18] NCSA. MPICH over VMI2 Interface. http://vmi.ncsa.uiuc.edu/.
- [19] Network-Based Computing Laboratory. MVAPICH: MPI for InfiniBand on VAPI Layer. http://nowlab.cis.ohiostate.edu/projects/mpi-iba/index.html.
- [20] Pallas. Pallas MPI Benchmarks. http://www.pallas.com/e/products/pmb/.
- [21] PCI-SIG. PCI Express Architecture. http://www.pcisig.com.
- [22] F. Petrini, W. Feng, A. Hoisie, S. Coll, and E. Frachtenberg. The Quadrics Network: High-Performance Clustering Technology. *IEEE Micro*, 22(1):46–57, 2002.
- [23] S. Pakin and A. Pant. VMI 2.0: A Dynamically Reconfigurable Messaging Layer for Availability, Usability, and Management. In SAN-1 Workshop (in conjunction with HPCA), Febuary 2002.
- [24] SGI. SGI Message Passing Toolkit. http://www.sgi.com/software/mpt/overview.html.
- [25] S. J. Sistare and C. J. Jackson. Ultra-High Performance Communication with MPI and the Sun Fire Link Interconnect. In *Proceedings of the Supercomputing*, 2002.
- [26] H. Sivakumar, S. Bailey, and R. L. Grossman. PSockets: The case for application-level network striping for data intensive applications using high speed wide area networks. In *Supercomputing*, 2000.