Supporting iWARP Compatibility and Features for Regular Network Adapters*

P. Balaji H. -W. Jin

K. Vaidyanathan

D. K. Panda

Department of Computer Science and Engineering The Ohio State University Columbus, Ohio 43210 {balaji, jinhy, vaidyana, panda}@cse.ohio-state.edu

Abstract

With several recent initiatives in the protocol offloading technology present on network adapters, the user market is now distributed amongst various technology levels including regular Ethernet network adapters, TCP Offload Engines (TOEs) and the recently introduced iWARP-capable networks. While iWARPcapable networks provide all the features provided by their predecessors (TOEs and regular Ethernet network adapters) and a new richer programming interface, they lack with respect to backward compatibility. In this aspect, two important issues need to be considered. First, not all network adapters support iWARP; thus, software compatibility for regular network adapters (which have no offloaded protocol stack) with iWARP capable network adapters needs to be achieved. Second, several applications on top of regular Ethernet as well as TOE based adapters have been written with the sockets interface; rewriting such applications using the new iWARP interface is cumbersome and impractical. Thus, it is desirable to have an interface which provides a two-fold benefit: (i) it allows existing applications to run directly without any modifications and (ii) it exposes the richer feature set of iWARP to the applications to be utilized with minimal modifications. In this paper, we design and implement a software stack to handle these issues. Specifically, (i) the software stack emulates the functionality of the iWARP stack in software to provide compatibility for regular Ethernet adapters with iWARP capable networks and (ii) it provides applications with an extended sockets interface that provides the traditional sockets functionality as well as functionality extended with the rich iWARP features.

Keywords: iWARP, RDMA and Extended Sockets

1 Introduction

While TCP/IP [14] is considered the most ubiquitous standard for transport and network protocols, the host-based implementation of TCP/IP has not been able to scale very well with high-speed

networks. In high-speed networks, the CPU has to dedicate more processing to handle the network traffic than to the applications it is running. Partial and complete Protocol Offload Engines (POEs) such as the TCP/IP Offload Engines (TOEs) [26] have provided a mechanism by which the host's computational requirements of the TCP/IP stack can be curbed. Most TOEs retain the standard sockets interface while replacing the host-based TCP/IP stack with the hardware offloaded TCP/IP stack [10]; this allows transparent compatibility for existing applications to be directly deployed on to TOEs.

Though TOEs have been able to handle most of the inefficiencies of the host-based TCP/IP stack, they are still plagued with some of the limitations in order to maintain backward compatibility with the existing infrastructure and applications. For example, the traditional sockets interface is often not the best interface to allow high performance communication [4, 16, 20, 21]. Several techniques used with the sockets interface (e.g., peek-and-post, where the receiver first posts a small buffer to read the header information and then decides the length of the actual data buffer to be posted) make it difficult to efficiently perform zero-copy data transfers with such an interface.

Several new initiatives by IETF such as iWARP and Remote Direct Data Placement (RDDP) [25], were started to tackle such limitations with basic TOEs and other POEs. The iWARP standard, when offloaded on to the network adapter, provides two primary extensions to the TOE stack: (i) it exposes a rich interface including zero-copy, asynchronous and one-sided communication primitives and (ii) it extends the TCP/IP implementation on the TOE to allow such communication while maintaining compatibility with the existing TCP/IP implementations.

With such aggressive initiatives in the offloading technology present on network adapters, the user

^{*}This project is supported in part by the DOE grant #DE-FG02-04ER86204 through Seafire Micros Inc.

market is now distributed amongst these various technology levels. Several users still use regular Ethernet network adapters (42.4% of the Top500 supercomputers use Ethernet with most, if not all, of them relying on regular Gigabit Ethernet adapters [1]) which do not perform any kind of protocol offload; then we have users who utilize the offloaded protocol stack provided with TOEs; finally with the advent of the iWARP standard, a part of the user group is also moving towards such iWARP-capable networks.

TOEs and regular Ethernet network adapters have been compatible with respect to both the data format sent out on the wire (Ethernet + IP + TCP + data payload) as well as with the interface they expose to the applications (both using the sockets interface). With iWARP capable network adapters, such compatibility is disturbed to some extent. For example, currently an iWARP-capable network adapter can only communicate with another iWARP-capable network adapter¹. Also, the interface exposed by the iWARP-capable network is no longer sockets; it is a much richer and newer interface.

For a wide-spread usage, network architectures need to maintain compatibility with the existing and widely used network infrastructure. Thus, for a wide-spread acceptance of iWARP, two important extensions seem to be quite necessary.

- 1. Let us consider a scenario where a server handles requests from various client nodes (Figure 1). In this scenario, for performance reasons, it is desirable for the server to use iWARP for all communication (e.g., using an iWARP-capable network adapter). The client on the other hand might NOT be equipped with an iWARP-capable network card (e.g., it might use a regular Fast Ethernet or Gigabit Ethernet adapter or even a TOE). For such and various other scenarios, it becomes quite necessary to have a software implementation of iWARP on such networks in order to maintain compatibility with the hardware offloaded iWARP implementations.
- 2. Though the iWARP interface provides a richer feature-set as compared to the sockets interface, it requires applications to be rewritten with this interface. While this is not a concern for new applications, it is quite cumbersome and impractical to port existing applications to use this new interface. Thus, it is desirable

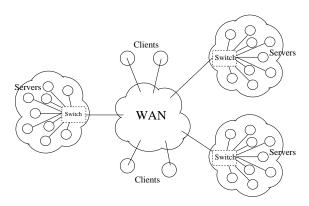


Figure 1. Multiple clients with regular network adapters communicating with servers using iWARP-capable network adapters.

to have an interface which provides a two-fold benefit: (i) it allows existing applications to run directly without any modifications and (ii) it exposes the richer feature set of iWARP such as zero-copy, asynchronous and one-sided communication to the applications to be utilized with minimal modifications.

In general, we would like to have a software stack which would provide the above mentioned extensions for regular Ethernet network adapters as well as TOEs. In this paper, however, we focus only on regular Ethernet adapters and design and implement a software stack to provide both these extensions. Specifically, (i) the software stack emulates the functionality of the iWARP stack in software to provide compatibility for regular Ethernet adapters with iWARP capable networks and (ii) it provides applications with an *extended* sockets interface that provides the traditional sockets functionality as well as functionality extended with the rich iWARP features.

The rest part of the paper is organized as follows: In Section 2, we provide a brief background about TOEs and the iWARP standard. In Section 3 we go into details about the design and implementation of our software iWARP-aware extended sockets interface. In addition, we suggest design alternatives for the software implementation of iWARP. We present the experimental evaluation of our stacks in Section 4, some related work in Section 5 and conclude the paper in Section 6.

2 Background

In this section, we provide a brief background about TOEs and the iWARP standard.

 $^{^{1}\}mathrm{The}$ intermediate switches, however, need not support iWARP.

2.1 TCP Offload Engines

The processing of traditional protocols such as TCP/IP and UDP/IP is accomplished by software running on the central processor, CPU or microprocessor, of the server. As network connections scale beyond Gbps speeds, the CPU becomes burdened with the large amount of protocol processing required. Resource-intensive memory copies, checksum computation, interrupts, and reassembling of out-of-order packets put a tremendous amount of load on the host CPU. In high-speed networks, the CPU has to dedicate more processing to handle the network traffic than to the applications it is running. TCP Offload Engines (TOEs) [26] are emerging as a solution to limit the processing required by CPUs for networking.

The basic idea of a TOE is to offload the processing of protocols from the host processor to the hardware on the adapter or in the system. A TOE can be implemented with a network processor and firmware, specialized ASICs, or a combination of both. Most TOE implementations available in the market concentrate on offloading the TCP and IP processing, while a few of them focus on other protocols such as UDP/IP.

As a precursor to complete protocol offloading, some operating systems started incorporating support for features to offload some compute-intensive features from the host to the underlying adapter, e.g., checksum computation. But as Ethernet speeds increased beyond Gbps, the need for further protocol processing offload became a clear requirement. Some GigE adapters complemented this requirement by offloading TCP/IP and UDP/IP segmentation onto the network adapter [13, 8]. With the advent of multi-gigabit networks, the host-processing requirements became so burdensome that they ultimately led to adapter solutions with complete protocol offload.

2.2 iWARP Specification Overview

The iWARP standard comprises of up to three protocol layers on top of a reliable IP-based protocol such as TCP: (i) RDMA interface, (ii) Direct Data Placement (DDP) layer and (iii) Marker PDU Aligned (MPA) layer.

The RDMA layer is a thin interface which allows applications to interact with the DDP layer. The DDP layer uses an IP based reliable protocol stack such as TCP to perform the actual data transmission. The MPA stack is an extension to the TCP/IP stack in order to maintain backward compatibility with the existing infrastructure. Details about the DDP and MPA layers are provided in Sections 2.2.1

and 2.2.2 respectively.

2.2.1 Direct Data Placement (DDP)

The DDP standard was developed to serve two purposes. First, the protocol should be able to provide high performance in SAN and other controlled environments by utilizing an offloaded protocol stack and zero-copy data transfer between host memories. Second, the protocol should maintain compatibility with the existing IP infrastructure using an implementation over an IP based reliable transport layer stack. Maintaining these two features involves novel designs for several aspects. We describe some of these in this section.

In-Order Delivery and Out-of-Order Placement: DDP relies on de-coupling of placement and delivery of messages, i.e., placing the data in the user buffer is performed in a decoupled manner with informing the application that the data has been placed in its buffer. In this approach, the sender breaks the message into multiple segments of MTU size; the receiver places each segment directly into the user buffer, performs book-keeping to keep track of the data that has already been placed and once all the data has been placed, informs the user about the arrival of the data. This approach has two benefits: (i) there are no copies involved in this approach and (ii) suppose a segment is dropped, the future segments do not need to be buffered till this segment arrives; they can directly be placed into the user buffer as and when they arrive. The approach used, however, involves two important features to be satisfied by each segment: Self-Describing and Self-Contained segments.

The Self-Describing property of segments involves adding enough information in the segment header so that each segment can individually be placed at the appropriate location without any information from the other segments. The information contained in the segment includes the Message Sequence Number (MSN), the Offset in the message buffer to which the segment has to be placed (MO) and others. Self-Containment of segments involves making sure that each segment contains either a part of a single message, or the whole of a number of messages, but not parts of more than one message.

Middle Box Fragmentation: DDP is an end-toend protocol. The intermediate nodes do not have to support DDP. This means that the nodes which forward the segments between two DDP nodes, do not have to follow the DDP specifications. In other words, DDP is transparent to switches with IP forwarding and routing. However, this might lead to a problem known as "Middle Box Fragmentation" for Layer-4 or above switches.

Layer-4 switches are transport protocol specific and capable of making more intelligent decisions regarding the forwarding of the arriving message segments. The forwarding in these switches takes place at the transport layer (e.g., TCP). The modern load-balancers (which fall under this category of switches) allow a hardware based forwarding of the incoming segments. They support optimization techniques such as TCP Splicing [7] in their implementation. The problem with such an implementation is that, there need not be a one-to-one correspondence between the segments coming in and the segments going out. This means that the segments coming in might be re-fragmented and/or reassembled at the switch. This might require buffering at the receiver node, since the receiver cannot recognize the DDP headers for each segments. This mandates that the protocol not assume the selfcontainment property at the receiver end, and add additional information in each segment to help recognize the DDP header.

2.2.2 Marker PDU Aligned (MPA)

In case of "Middle Box Fragmentation", the selfcontainment property of the segments might not hold true. The solution for this problem needs to have the following properties:

- It must be independent of the segmentation algorithm used by TCP or any layer below it.
- A deterministic way of determining the segment boundaries are preferred.
- It should enable out-of-order placement of segments. In the sense, the placement of a segment must not require information from any other segment.
- It should contain a stronger data integrity check like the Cyclic Redundancy Check (CRC).

The solution to this problem involves the development of the MPA protocol [9]. Figure 2 illustrates the new segment format with MPA. This new segment is known as the FPDU or the Framing Protocol Data Unit. The FPDU format has three essential changes:

- Markers: Strips of data to point to the DDP header in case of middle box fragmentation
- Cyclic Redundancy Check (CRC): A Stronger Data Integrity Check

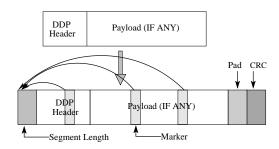


Figure 2. Marker PDU Aligned (MPA) protocol Segment format

• Segment Pad Bytes

The markers placed as a part of the MPA protocol are strips of data pointing to the MPA header and spaced uniformly based on the TCP sequence number. This provides the receiver with a deterministic way to find the markers in the received segments and eventually find the right header for the segment.

3 Designing Issues and Implementation Details

To provide compatibility for regular Ethernet network adapters with hardware offloaded iWARP implementations, we propose a software stack to be used on the various nodes. We break down the stack into two layers, namely, the Extended sockets interface and the iWARP layer as illustrated in Figure 3. Amongst these two layers, the Extended sockets interface is generic for all kinds of iWARP implementations; for example it can be used over the software iWARP layer for regular Ethernet networks presented in this paper, over a software iWARP layer for TOEs, or over hardware offloaded iWARP implementations. Further, for the software iWARP layer for regular Ethernet networks, we propose two kinds of implementations: user-level iWARP and kernellevel iWARP. Applications, however, only interact with the extended sockets interface which in turn uses the appropriate iWARP stack available on the system. In this paper, we only concentrate on the design and implementation of the stack on regular Ethernet network adapters (Figures 3a and 3b).

3.1 Extended Sockets Interface

The extended sockets interface is designed to serve two purposes. First, it provides a transparent compatibility for existing sockets based applications to run without any modifications. Second, it exposes the richer interface provided by iWARP such as zero-copy, asynchronous and one-sided communication to the applications to utilize as and when required with minimal modifications. For existing

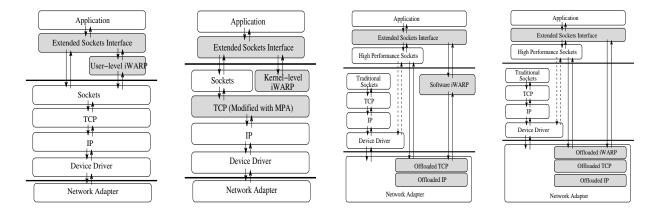


Figure 3. Extended sockets interface with different Implementations of iWARP: (a) User-Level iWARP (for regular Ethernet networks), (b) Kernel-Level iWARP (for regular Ethernet networks), (c) Software iWARP (for TOEs) and (d) Hardware offloaded iWARP (for iWARP-capable network adapters).

sockets applications (which do not use the richer extensions of the extended sockets interface), the interface just passes on the control to the underlying sockets layer. This underlying sockets layer could be the traditional host-based TCP/IP sockets for regular Ethernet networks or a High Performance Sockets layer on top of TOEs [10] or other POEs [5, 6, 3]. For applications which DO use the richer extensions of the extended sockets interface, the interface maps the calls to appropriate calls provided by the underlying iWARP implementation. Again, the underlying iWARP implementation could be a software implementation (for regular Ethernet network adapters or TOEs) or a hardware implementation.

In order to extend the sockets interface to support the richer interface provided by iWARP, certain sockets based calls need to be aware of the existence of iWARP. The setsockopt() system call, for example, is a standard sockets call. But, it can be used to set a given socket to IWARP_MODE. All future communication using this socket will be transferred using the iWARP implementation. Further, read(), write() and several other socket calls need to check if the socket mode is set to IWARP_MODE before carrying out any communication. This requires modifications to these calls, while making sure that existing sockets applications (which do not use the extended sockets interface) are not hampered.

In our implementation of the extended sockets interface, we carried this out by overloading the standard *libc* library using our own extended sockets interface. This library first checks whether a given socket is currently in *IWARP_MODE*. If it is, it car-

ries out the standard iWARP procedures to transmit the data. If it is not, the extended sockets interface dynamically loads the *libc* library to pass on the control to the traditional sockets interface for the particular call.

3.2 User-Level iWARP

In this approach, we designed and implemented the entire iWARP stack in user space above the sockets layer (Figure 3a). Being implemented in user-space and above the sockets layer, this implementation is very portable across various hardware and software platforms². However, the performance it can deliver might not be optimal. Extracting the maximum possible performance for this implementation requires efficient solutions for several issues including (i) supporting gather operations, (ii) supporting non-blocking operations, (iii) asynchronous communication, (iv) handling shared queues during asynchronous communication and several others. In this section, we discuss some of these issues and propose various solutions to handle these issues.

Gather operations supported by the iWARP specifications: The iWARP specification defines gather operations for a list of data segments to be transmitted. Since, the user-level iWARP implementation uses TCP as the underlying mode of communication, there are interesting challenges to support this without any additional copy operations.

²Though the user-level iWARP implementation is mostly in the user-space, it requires a small patch in the kernel to extend the MPA CRC to include the TCP header too and to provide information about the TCP sequence numbers used in the connection in order to place the markers at appropriate places (this cannot be done from user-space).

Some of the approaches we considered are as follows:

- 1. The simplest approach would be to copy data into a standard buffer and send the data out from this buffer. This approach is very simple but would require an extra copy of the data.
- 2. The second approach is to use the scatter-gather readv() and writev() calls provided by the traditional sockets interface. Though in theory traditional sockets supports scatter/gather of data using readv() and writev() calls, the actual implementation of these calls is specific to the kernel. It is possible (as is currently implemented in the 2.4.x linux kernels) that the data in these list of buffers be sent out as different messages and not aggregated into a single message. While this is perfectly fine with TCP, it creates a lot of fragmentation for iWARP, forcing it to have additional buffering to take care of this.
- 3. The third approach is to use the TCP_CORK mechanism provided by TCP/IP. The TCP_CORK socket option allows data to be pushed into the socket buffer. However, until the entire socket buffer is full, data is not sent onto the network. This allows us to copy all the data from the list of the application buffers directly into the TCP socket buffers before sending them out on to the network, thus saving an additional copy and at the same time guaranteeing that all the segments are sent out as a single message.

Non-blocking communication operations support: As with iWARP, the extended sockets also supports non-blocking communication operations. This means that the application layer can just post a send descriptor; once this is done, it can carry out with its computation and check for completion at a later time. In our approach, we use a multi-threaded design for user-level iWARP to allow non-blocking communication operations (Figure 4). As shown in the figure, the application thread posts a send and a receive to the asynchronous threads and returns control to the application; these asynchronous threads take care of the actual data transmission for send and receive, respectively. To allow the data movement between the threads, we use pthreads() rather than fork(). This approach gives the flexibility of a shared physical address space for the application and the asynchronous threads. The pthreads() specification states that all pthreads

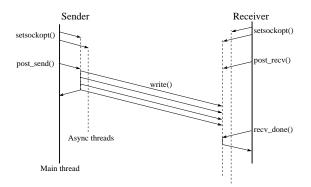


Figure 4. Asynchronous Threads Based Non-Blocking Operations

should share the same process ID (pid). Operating Systems such as Solaris follow this specification. However, due to the flat architecture of Linux, this specification was not followed in the Linux implementation. This means that all pthreads() have a different PID in Linux. We use this to carry out inter-thread communication using inter-process communication (IPC) primitives.

Asynchronous communication supporting non-blocking operations: In the previous issue (non-blocking communication operations support), we chose to use pthreads to allow cloning of virtual address space between the processes. Communication between the threads was intended to be carried out using IPC calls. The iWARP specification does not require a shared queue for the multiple sockets in an application. Each socket has separate send and receive work queues where descriptors posted for that socket are placed. We use UNIX socket connections between the main thread and the asynchronous threads. The first socket set to IWARP_MODE opens a connection with the asynchronous threads and all subsequent sockets use this connection in a persistent manner. This option allows the main thread to post descriptors in a nonblocking manner (since the descriptor is copied to the socket buffer) and at the same time allows the asynchronous thread to use a select() call to make progress on all the IWARP_MODE sockets as well as the inter-process communication. It is to be noted that though the descriptor involves an additional copy by using this approach, the size of a descriptor is typically very small (around 60 bytes in the current implementation), so this copy does not affect the performance too much.

3.3 Kernel-Level iWARP

The kernel-level iWARP is built directly over the TCP/IP stack bypassing the traditional sockets layer as shown in Figure 3b. This implementation

requires modifications to the kernel and hence is not as portable as the user-level implementation. However, it can deliver a better performance as compared to the user-level iWARP. The kernel-level design of iWARP has several issues and design challenges. Some of these issues and the solutions chosen for them are presented in this section.

Though most part of the iWARP implementation can be done completely above the TCP stack by just inserting modules (with appropriate symbols exported from the TCP stack), there are a number of changes that are required for the TCP stack itself. For example, ignoring the remote socket buffer size, efficiently handling out-of-order segments, etc. require direct changes in the core kernel. This forced us to recompile the linux kernel as a patched kernel. We have modified the base kernel.org kernel version 2.4.18 to the patched kernel to facilitate these changes.

Immediate copy to user buffers: Since iWARP provides non-blocking communication, copying the received data to the user buffers is a tricky issue. One simple solution is to copy the message to the user buffer when the application calls a completion function, i.e., when the data is received the kernel just keeps it with itself and when the application checks with the kernel if the data has arrived, the actual copy to the user buffer is performed. This approach, however, loses out on the advantages of non-blocking operations as the application has to block waiting for the data to be copied while checking for the completion of the data transfer. Further, this approach requires another kernel trap to perform the copy operation.

The approach we used in our implementation is to immediately copy the received message to the user buffer as soon as the kernel gets the message. An important issue to be noted in this approach is that since multiple processes can be running on the system at the same time, the current process scheduled can be different with the owner of the user buffer for the message; thus we need a mechanism to access the user buffer even when the process is not currently scheduled. To do this, we pin the user buffer (prevent it from being swapped out) and map it to a kernel memory area. This ensures that the kernel memory area and the user buffer point to the same physical address space. Thus, when the data arrives, it is immediately copied to the kernel memory area and is automatically reflected into the user buffer.

User buffer registration: The iWARP specification defines an API for the buffer registration, which performs pre-communication processes such

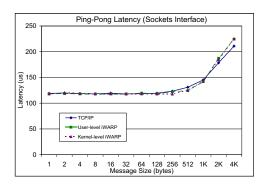
as buffer pinning, address translation between virtual and physical addresses, etc. These operations are required mainly to achieve a zero-copy data transmission on iWARP offloaded network adapters. Though this is not critical for the kernel-level iWARP implementation as it anyway performs a copy, this can protect the buffer from being swapped out and avoid the additional overhead for page fetching. Hence, in our approach, we do pin the user-buffer.

Efficiently handling out-of-order segments: iWARP allows out-of-order placement of data. This means that out-of-order segments can be directly placed into the user-buffer without waiting for the intermediate data to be received. In our design, this is handled by placing the data directly and maintaining a queue of received segment sequence numbers. At this point, technically, the received data segments present in the kernel can be freed once they are copied into the user buffer. However, the actual sequence numbers of the received segments are used by TCP for acknowledgments, re-transmissions, etc. Hence, to allow TCP to proceed with these without any hindrance, we defer the actual freeing of these segments till their sequence numbers cross TCP's unacknowledged window.

4 Experimental Evaluation

In this section, we perform micro-benchmark level experimental evaluations for the extended sockets interface using the user- and kernel-level iWARP implementations. Specifically, we present the ping-pong latency and uni-directional bandwidth achieved in two sets of tests. In the first set of tests, we measure the performance achieved for standard sockets based applications; for such applications, the extended sockets interface does basic processing to ensure that the applications do not want to utilize the extended interface (by checking if the IWARP_MODE is set) and passes on the control to the traditional sockets layer. In the second set of tests, we use applications which utilize the richer extensions provided by the extended sockets interface; for such applications, the extended sockets interface utilizes the software iWARP implementations to carry out the communication.

The latency test is carried out in a standard pingpong fashion. The sender sends a message and waits for a reply from receiver. The time for this is recorded by the sender and it is divided by two to get the one-way latency. For measuring the bandwidth, a simple window based approach was followed. The sender sends WindowSize number of messages and wait for a message from the receiver



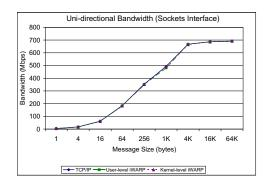


Figure 5. Micro-Benchmark Evaluation for applications using the standard sockets interface: (a) Ping-pong latency and (b) Uni-directional bandwidth

for every WindowSize messages.

The experimental test-bed used is as follows: Two Pentium III 700MHz Quad machines, each with an L2-cache size of 1 MB and 1 GB of main memory. The interconnect was a Gigabit Ethernet network with Alteon NICs on each machine connected using a Packet Engine switch. We used the RedHat 9.0 linux distribution installed with the kernel.org kernel version 2.4.18.

The results for the applications with the standard unmodified sockets interface are presented in Figure 5. As shown in the figure, the extended sockets interface adds very minimal overhead to existing sockets applications for both the latency and the bandwidth tests.

For the applications using the extended interface, the results are shown in Figure 6. We can see that the user- and kernel-level iWARP implementations incur overheads of about $100\mu s$ and $5\mu s$ respectively, as compared to TCP/IP. There are several reasons for this overhead. First, the user- and kernel-level iWARP implementations are built over sockets and TCP/IP respectively; so they are not expected to give a better performance than TCP/IP itself. Second, the user-level iWARP implementation has additional threads for non-blocking operations and requires IPC between threads. Also, the user-level iWARP implementation performs locking for shared queues between threads. However, it is to be noted that the basic purpose of these implementations is to allow compatibility for regular network adapters with iWARP-capable network adapters and the performance is not the primary goal of these implementation. We can observe that both user- and kernel-level iWARP implementations can achieve a peak bandwidth of about 550Mbps. An interesting result in the figure is that the bandwidth of the user- and kernel-level iWARP implementations for small and medium message sizes is significantly

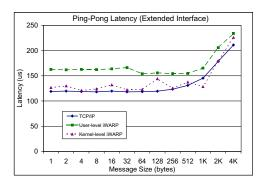
lesser compared to TCP/IP. This is mainly because they disable Nagle's algorithm in order to try to maintain message boundaries. For large messages, we see some degradation compared to TCP/IP due to the additional overhead of CRC data integrity performed by the iWARP implementations.

5 Related Work

Several researchers, including ourselves, have performed a significant amount of research on the performance of iWARP-unaware network adapters including regular Ethernet-based network adapters [12, 11, 4] as well as TCP Offload Engines [10, 2]. Also, there has been a lot of research for implementing high performance sockets over various protocol offload engines including TOEs [22, 19, 5, 6, 3, 17, 18]. However, all this literature focuses on the improving the performance of the sockets interface for host-based or offloaded protocol stacks and does not deal with any kind of extensions to it.

Shivam et. al. had implemented a new protocol stack, EMP [24, 23], on top of Gigabit Ethernet which provides iWARP like features to the applications. However, this protocol has a completely different interface and cannot support sockets based applications directly. Further, this protocol is not IP compatible and thus cannot be used in a WAN environment unlike TOEs or iWARP-capable network adapters. We had previously implemented a high performance sockets implementation over EMP [5]; while this allows compatibility for existing sockets applications, it still does not allow IP compatibility. Further, this layer only provides the basic sockets interface with no iWARP-based extensions as such.

The extended sockets interface proposed in this paper is in some ways similar to the Windows Direct Sockets or *winsock* interface which provides asyn-



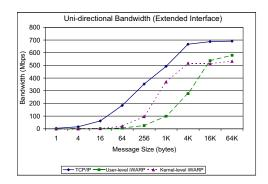


Figure 6. Micro-Benchmark Evaluation for applications using the extended iWARP interface: (a) Ping-pong latency and (b) Uni-directional bandwidth

chronous communication features in addition to the standard features supported by the Berkeley sockets interface. However, our extended sockets interface tightly couples with the iWARP implementations in the system instead of relying on TCP/IP and provides an even richer feature set (e.g., one-sided communication primitives).

Jagana et. al. have developed a software system to provide kernel support for iWARP and other RDMA aware networks [15]. This work can be considered a complementary development towards iWARP-capable networks while our work deals with iWARP capabilities for regular Ethernet networks. We hope to unify our solution with this software system in order to avoid further fragmentation in the software stacks provided to end users.

6 Concluding Remarks

Several new initiatives by IETF such as iWARP and Remote Direct Data Placement (RDDP) [25], were started to tackle the various limitations with TOEs while providing a completely new and feature rich interface for applications to utilize. For a wide-spread acceptance of these initiatives, however, two important issues need to be considered. First, software compatibility needs to be provided for regular network adapters (which have no offloaded protocol stack) with iWARP-capable network adapters. Second, the predecessors of iWARPcapable network adapters such as TOEs and hostbased TCP/IP stacks used the sockets interface for applications to utilize them while the iWARPcapable networks provide a completely new and richer interface. Rewriting existing applications using the new iWARP interface is cumbersome and impractical. Thus, it is desirable to have an extended sockets interface which provides a two-fold benefit: (i) it allows existing applications to run directly without any modifications and (ii) it exposes the richer feature set of iWARP such as zero-copy, asynchronous and one-sided communication to the applications to be utilized with minimal modifications. In this paper, we have designed and implemented a software stack to provide both these extensions.

As continuing work, we are currently working in two broad directions. First, we are providing the extended sockets interface for hardware offloaded iWARP implementations such as the network adapters provided by Ammasso as well as the TOEs. This will allow a common interface for all applications whether they are utilizing regular NICs (software iWARP), TOEs (software iWARP) and iWARP-capable network adapters (hardware iWARP). Second, we are developing a simulator which can provide details about the actual architectural requirements for different designs of the offloaded iWARP stack.

References

- [1] TOP 500 Supercomputer Sites. http://www.top500.org.
- [2] P. Balaji, W. Feng, Q. Gao, R. Noronha, W. Yu, and D. K. Panda. Head-to-TOE Evaluation of High-Performance Sockets over Protocol Offload Engines. Technical Report LA-UR-05-2635, Los Alamos National Laboratory, June 2005.
- [3] P. Balaji, S. Narravula, K. Vaidyanathan, S. Krishnamoorthy, J. Wu, and D. K. Panda. Sockets Direct Protocol over InfiniBand in Clusters: Is it Beneficial? In the Proceedings of the IEEE International Symposium on Performance Analysis of Systems and Software, Austin, Texas, March 10-12 2004.
- [4] P. Balaji, H. V. Shah, and D. K. Panda. Sockets vs RDMA Interface over 10-Gigabit Networks: An In-depth analysis of the Memory Traffic Bottle-

- neck. In Workshop on Remote Direct Memory Access (RDMA): Applications, Implementations, and Technologies (RAIT), San Diego, CA, Sep 20 2004.
- [5] P. Balaji, P. Shivam, P. Wyckoff, and D.K. Panda. High Performance User Level Sockets over Gigabit Ethernet. In the Proceedings of Cluster Computing, Chicago, IL, Sept 23-26 2002.
- [6] P. Balaji, J. Wu, T. Kurc, U. Catalyurek, D. K. Panda, and J. Saltz. Impact of High Performance Sockets on Data Intensive Applications. In the Proceedings of the IEEE International Conference on High Performance Distributed Computing (HPDC 2003), June 2003.
- [7] Ariel Cohen, Sampath Rangarajan, and Hamilton Slye. On the Performance of TCP Splicing for URL-aware Redirection. In the Proceedings of the USENIX Symposium on Internet Technologies and Systems, October 1999.
- [8] Chelsio Communications. http://www.chelsio.com/.
- [9] P. Culley, U. Elzur, R. Recio, and S. Bailey. Marker PDU Aligned Framing for TCP Specification, November 2002.
- [10] W. Feng, P. Balaji, C. Baron, L. N. Bhuyan, and D. K. Panda. Performance Characterization of a 10-Gigabit Ethernet TOE. In the Proceedings of the IEEE International conference on High Performance Interconnects (HotI), Palo Alto, CA, Aug 2005.
- [11] W. Feng, J. Hurwitz, H. Newman, S. Ravot, L. Cottrell, O. Martin, F. Coccetti, C. Jin, D. Wei, and S. Low. Optimizing 10-Gigabit Ethernet for Networks of Workstations, Clusters and Grids: A Case Study. In SC '03.
- [12] J. Hurwitz and W. Feng. End-to-End Performance of 10-Gigabit Ethernet on Commodity Systems. *IEEE Micro* '04.
- [13] Ammasso Incorporation. http://www.ammasso.com/.
- [14] University of Southern California Information Sciences Institute. TRANSMISSION CONTROL PROTOCOL (TCP), RFC 793, 1981.
- [15] V. Jagana, B. Metzler, and F. Neeser. Open RDMA Project: Building an RDMA Ecosystem for Linux. In the workshop on Remote Direct Memory Access (RDMA): Applications, Implementations, and Technologies (RAIT), 2004.
- [16] H.-W. Jin, S. Narravula, G. Brown, K. Vaidyanathan, P. Balaji, and D.K. Panda. Performance Evaluation of RDMA over IP: A Case Study with the Ammasso Gigabit Ethernet NIC. In Workshop on High Performance Interconnects for Distributed Computing (HPI-DC); In conjunction with HPDC-14, July 2005.

- [17] H.-W. Jin, P. Palaji, C. Yoo, J.-Y. Choi, and D.K. Panda. Exploiting NIC Architectural Support for Enhancing IP Based Protocols on High Performance Networks. *Journal of Parallel and Dis*tributed Computing (JPDC). in press.
- [18] H.-W. Jin, C. Yoo, and S. K. Park. Stepwise Optimizations of UDP/IP on a Gigabit Network. In Euro-Par 2002, April 2002.
- [19] J. S. Kim, K. Kim, and S. I. Jung. SOVIA: A User-level Sockets Layer over Virtual Interface Architecture. In *Proceedings of Cluster Computing*, 2001.
- [20] Sundeep Narravula, Pavan Balaji, Karthikeyan Vaidyanathan, Savitha Krishnamoorthy, Jiesheng Wu, and Dhabaleswar K. Panda. Supporting strong cache coherency for active caches in multi-tier datacenters over infiniband. In SAN-3 held in conjunction with HPCA 2004, 2004.
- [21] P. Palaji, K. Vaidyanathan, S. Narravula, H.-W. Jin K. Savitha, and D.K. Panda. Exploiting Remote Memory Operations to Design Efficient Reconfiguration for Shared Data-Centers over Infini-Band. In Proceedings of Workshop on Remote Direct Memory Access (RDMA): Applications, Implementations, and Technologies (RAIT 2004), San Diego, CA, September 2004.
- [22] H. V. Shah, C. Pu, and R. S. Madukkarumukumana. High Performance Sockets and RPC over Virtual Interface (VI) Architecture. In *Proceedings* of CANPC workshop, 1999.
- [23] P. Shivam, P. Wyckoff, and D. K. Panda. Can user Level Protocols Take Advantage of Multi-CPU NIC? In *IPDPS '02*. accepted to be presented.
- [24] P. Shivam, P. Wyckoff, and D. K. Panda. EMP: Zero-copy OS-bypass NIC-driven Gigabit Ethernet Message Passing. In *Int'l Conference on Supercomputing (SC '01)*, November 2001.
- [25] Thomas Talpey Stephen Bailey. Remote Direct Data Placement (RDDP), April 2005.
- [26] Eric Yeh, Herman Chao, Venu Mannem, Joe Gervais, and Bradley Booth. Introduction to tcp/ip offload engines (toe). White Paper, May 2002.